

FORMING TOOL TECHNICAL INFORMATION

MARKING (EMBOSS)





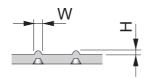


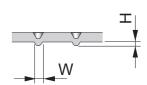


OUTLINE OF FORMING

FORMING UP

FORMING DOWN












Forming process of embossing the character or logo etc.

TOOLING STRUCTURE (NC 1-1/4)

FORMING UP

FORMING DOWN



NOTE

- 1) Please indicate the size of character when you order.
- 2) Minimum line width is 1 mm.
- 3) The minimum character size that can be formed is as follows. (Height of character)

| Number | Chinese characters |
|--------|--------------------|
| 3mm | 10mm |

4) Please indicate that either read from the convex side or the concave side.

For More information, please contact CONIC tool sales desk.

CONIC Co... Ltd.

10-5 Taiheidai, Shoo-cho, Katsuta-gun, Okayama 709-4321 Japan

Email: tools@conic.co.jp https://www.conic.co.jp

CONIC PRECISION Co., Ltd.

55/22 Moo 4, Buengkumphroy, Lumlukka, Phatumthani 12150 Thailand TEL: (662) 159-9870 FAX: (662) 159-9872

Email: conic_thai@conic.co.jp