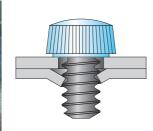


# **FORMING TOOL TECHNICAL INFORMATION** ONE PITCH THREAD FORM









#### **OUTLINE OF FORMING**

FORMING UP










Forming process of making the one pitch thread form. Used to screw in place that does not require a heavy strength.

### TOOLING STRUCTURE (NC 1-1/4)

**FORMING UP** 

**FORMING DOWN** 

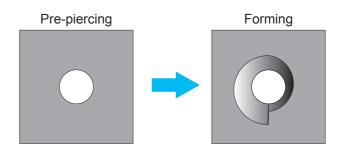






#### NOTE

- 1) Please indicate the size of screw when you order.
- 2) Forming after pre-pierced.



- 3) Although the material thickness can be different, you can use in the same tool, if the same thread size. But it is necessary to adjust the height of the punch.
- 4) Applicable material thickness are as follows.

Screw size	Applicable material thickness
M3	0.6t~0.8t
M4	0.6t~1.2t
M5	0.6t~2.0t
M6	0.6t~2.0t
M8	0.6t~2.3t

For More information, please contact CONIC tool sales desk.

#### CONIC Co., Ltd.

10-5 Taiheidai, Shoo-cho, Katsuta-gun, Okayama 709-4321 Japan

Email: tools@conic.co.jp https://www.conic.co.jp

## **CONIC PRECISION Co., Ltd.**

55/22 Moo 4, Buengkumphroy, Lumlukka, Phatumthani 12150 Thailand TEL: (662) 159-9870 FAX: (662) 159-9872

Email: conic\_thai@conic.co.jp